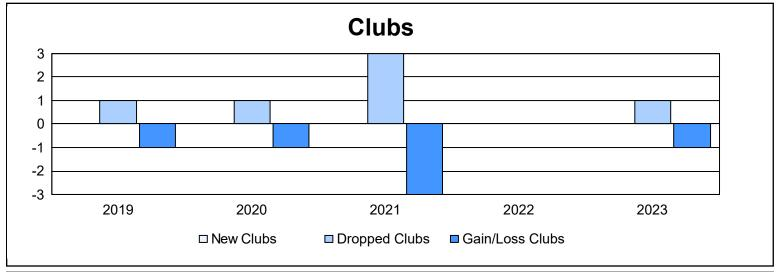
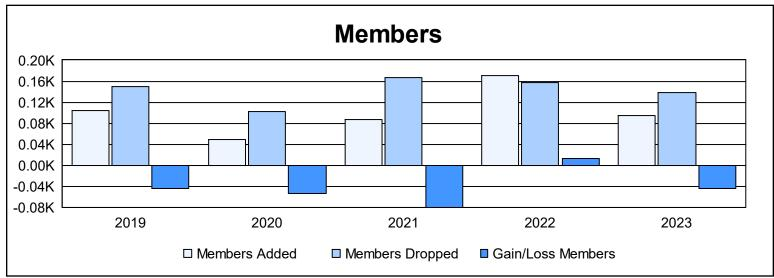
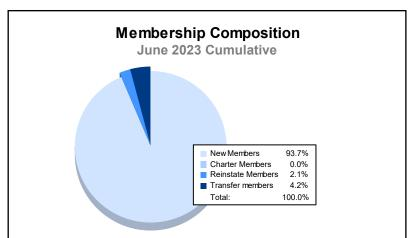
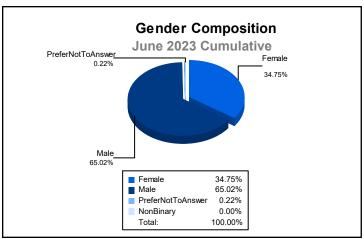
District 11 E1 As of June 2023 Cumulative

Year	New Clubs	Dropped Clubs	Gain/ Loss Clubs	New Members	Charter Members	Reinstate Members	Transfer Members	Total Member Added	Total Members Dropped	Gain/ Loss Members
2018-2019	0	1	-1	81	5	3	15	104	149	-45
2019-2020	0	1	-1	42	0	4	3	49	103	-54
2020-2021	0	3	-3	80	0	5	2	87	167	-80
2021-2022	0	0	0	103	2	63	3	171	158	13
2022-2023	0	1	-1	89	0	2	4	95	139	-44
Average	0	1	-1	79	1	15	5	101	143	-42









MBR0065 Page 2 of 2 5/10/2024 0:27:43PM